**MOTOR CARRIER** 

## **New User Registration/Login Scenarios**

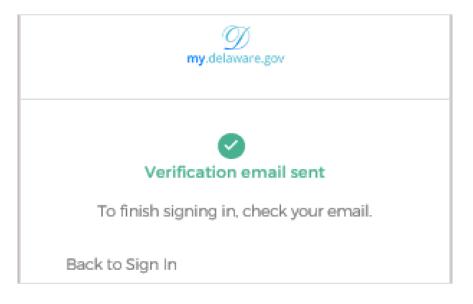


### **1** New users (No existing my.delaware.gov or application account)

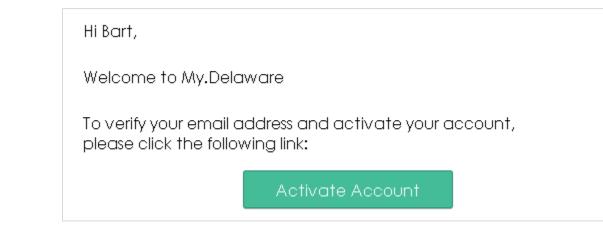
1. User navigates to (<u>https://dmv.de.gov/services/MotorCarrier/</u> and clicks on the New User Registration link or navigates to <u>https://my.delaware.gov</u> and clicks on **Sign Up**)

https://my.delawa	re.gov/ 🔎 🗕 🖒	State of Delaware - Sig	× 🖸 📫 ć	https://my.de	laware.gov/signin/regist	er Q
	Sign In		Cor	nfiguring the We	🕒 The Beer Drinker's G	🐟 Hov
Emai	E					
Passv	vord		10		<b>M</b> <b>my</b> .delaware.gov	
	emember me		17 st.		Email	
	Sign In			Email *		
				A Password		
Need	help signing in?			Primary phor	ne	
Don't	have an account? Sig	in up		First name*		
			4	Middle name	2	
				Last name*		
				Street addres	5*	
				City*		
				Zip code*		
				State	Delaware 🔻	
				Country	USA 🔹	
				* indicates requ	uired field	_
					Register	

- 3. User fills out registration form and clicks Register.
- 4. System will let the user know an email has been sent to their email address to verify their account



5. This is what the email looks like. User Clicks on Activate Account



6. After clicking the Activate Account button, user will land on My.Delaware dashboard

my.delaware.gov	ch your apps
n My Apps	⊘ My Apps
Notifications	,
Add apps	$\sim$
	0 de la
	Add apps to your launcher
	Please contact your admin for assistance.

7. Click on Add Apps

8. Find Motor Carrier app and click add



- 9. Motor Carrier Application will be added to your dashboard. Click on **My Apps** on the top left corner to go back to your dashboard
- 10. Click on the Motor Carrier app tile to lunch the application. First time users need to fill out required application field and click the Create button to send a request to Motor Carrier team for approval. Your request will be approved or denied within 3 business days. Once approved, next time user clicks on the Motor Carrier tile, it will log them in to the Motor Carrier system.



Requesting Internet Access...

To initiate the creation process of a new Interstate Online user account, please provide the required information below and select Submit. Requests are generally processed within one business day after receipt. Pending approval by the state, an e-mail will be sent to you.

/User choices	
Alternative Acces	ssible View
Type of Account	
Carrier 🔍	O Licensing Agent
Account Informatio	
[	
Account Number *	
USDOT Number	
Taxpayer ID*	AAAAA
Taxpayer ID Type*	•
Personal Informatio	
Company*	
Name	i John Doe
First Name*	t John
Middle Name	
Last Name*	Doe
Suffix	
E-mail *	
C Phone Numbers -	
Phone (main) *	Ext. Phone Country* United States V
Fax (main)	Fax Country
Street *	Pilver Lake
Street 2	Silver Lake
Postal Code *	✓ Find Cities Clear Jurisdiction * DE Delaware ▼
City *	
Country	United States 🗸
Create Cancel	

11. To log out of <a href="https://my.delaware.gov">https://my.delaware.gov</a>, User clicks on their name in the top right corner of screen and from the drop down menu selects **Sign out** 

	John State of Delaware
John user2	Doe 028@rcom
Settir	ngs
Prefe	rences
Sign	out 🗡

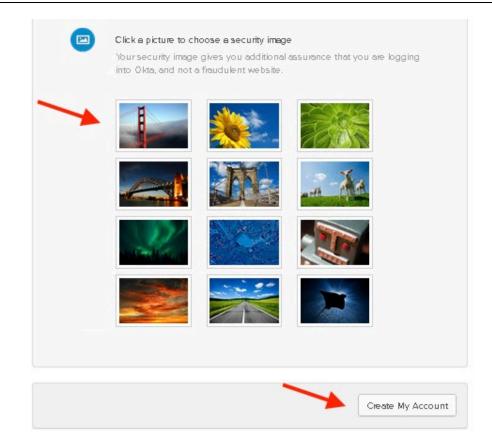
- 12. Next time user logins in, they will be presented with below options to complete before they are logged.
- 13. User will select if they want to be able to reset their password using text message or phone call (optional)

Create your State of Delaware account

	Add a phone number for resetting your password or unlocking your account using SMS (optional) Okta can send you a text message with a recovery code. This feature is useful when you don't have access to your email.
۲	Add a phone number for resetting your pessword or unlocking your account using Voice Call (optional)
	Okta can call you and provide a recovery code. This feature is useful when you don't have access to your emsil.  Add Phone Number

14. User will select a security image which will be displayed to them everytime they login and then click **Create Account.** 

# **MOTOR CARRIER**



#### 2 Returning user after completing registration and accessing application.

1. Navigate to <u>https://dmv.de.gov/services/MotorCarrier/</u> and Clicks Login or login using <u>https://motorcarrier.deldot.gov/</u>

#### 3 New users that have an existing my.delaware.gov account.

- 1. If the application user is trying to access does not have a request process and is granted to all users.
  - 1. User will navigate to the application website and login with their existing my.delaware.gov account
- 2. If the application user is trying to access has a request process (self service with or without approval)
  - 1. User will login to <a href="https://my.delaware.gov">https://my.delaware.gov</a> and navigate to Add Apps , search for the application and adds/requests the application.
- 3. Find Motor Carrier app and click add

MOTOR CARRIER

**IRP & IFTA** 

#### Motor Carrier

Interstate commercial vehicle registration and fuel tax reporting system. (International Registration Plan (IRP) & International Fuel Tax Agreement (IFTA)

- Add
- 4. Motor Carrier Application will be added to your dashboard. Click on **My Apps** on the top left corner to go back to your dashboard
- 5. Click on the Motor Carrier app tile to lunch the application. First time users need to fill out required application field and click the Create button to send a request to Motor Carrier team for approval. Your request will be approved or denied within 3 business days. Once approved, next time user clicks on the Motor Carrier tile, it will log them in to the Motor Carrier system.



# **Delaware Motor Carrier Services**



Helr

Home

Login

Requesting Internet Access...

To initiate the creation process of a new Interstate Online user account, please provide the required information below and select Submit. Requests are generally processed within one business day after receipt. Pending approval by the state, an e-mail will be sent to you.

(User choices ——	
Alternative Acces	ssible View
Type of Account —	
Carrier 🔍	○ Licensing Agent
Account Informatio	
[	
Account Number *	
USDOT Number	
Taxpayer ID*	*****
Taxpayer ID Type*	•
Personal Informatio	on —
Company*	
Name	t John Doe
First Name*	t John
Middle Name	
Last Name*	
Suffix	
E-mail *	
Phone Numbers -	
Phone (main)*	Ext. Phone Country * United States V
Fa×(main)	Fax Country 💙
Street *	Silver Lake
Street 2	
Postal Code *	Y     Y
City *	
Country	United States V
Create Cancel	

## SELF SERVICE ACCOUNT UNLOCK & PASSWORD RESET

1- Click on Need help signing in?

I		
Password	k	
🗌 Reme	mber me	
	Sign In	

Sign In

# **MOTOR CARRIER**

For password reset help click on **Forgot Password?** For unlocking account click on **Unlock account?** 

2- We want to reset our password; we click on Forgot password?

Need help signing in?

Forgot password?

Unlock account?

## **Reset Password**

Email

3- To reset your password using your primary email (or secondary email if you set it up on your profile), type your email in and click on **Reset via Email.** 

To reset via text message (if you have already set it up), click on **Reset via SMS** 

To reset using a Phone call (if you set it up when setting up your account or after using your profile, click on **Reset via Voice Call.** 

4- You have the same options to unlock your account if choose Unlock Account?

SMS or Voice Call can only be used if a mobile phone number has been configured.

Reset via SMS

Reset via Voice Call

Reset via Email